



Tekon Wireless Transmitter DUOS Hygrotemp is the perfect wireless solution for monitoring applications, automation and centralization of temperature and relative humidity measurements throughout the production process, distribution and storage of refrigerated substances, frozen and deep-frozen, HVAC and other industry processes.

This device can be combined with different RH+T probes (in accordance with application needs), allowing a wide range of temperature and relative humidity measurements (from -40 to 80°C and 0 to 100%].

	Product References		
	Black	White	
868MHz	PA164520110	PA164520120	
915MHz	PA164520130	PA164520140	

KEY FEATURES

0% TO 100%

HUMIDITY SENSOR MEASUREMENT RANGE

-40 °C TO 125 °C

TEMPERATURE SENSOR MEASUREMENT RANGE

DUAL PROBE

FOR TEMPERATURE AND HUMIDITY MEASUREMENT

WIRELESS LINK STRENGTH (RSSI)

AUTO DISCOVERY OF THE BEST WIRELESS LINK

LOW POWER AND LONG BATTERY LIFE

MEASUREMENT AND TRANSMISSION OF BATTERY VOLTAGE

WATER RESISTANT

IP67 PROTECTION

DS DUOS HYG TEMP E03B



TECH	MICAI	CDE	PIFIC	ATIONS	
ПЕСП	NILAL	. SPEU	JITIU	AHUNS	

RADIO SPECIFICATIONS	868MHZ 915MHZ		
Range ¹	Up to 4 Km LoS		
Minimum communication distance	3 m @ 27 dBm (500mW)		
Radio transmit power ²	0 to 27 dBm 8 to 27 dBm		
Radio receiver sensitivity ²	-97 to -110 dBm		
Frequency band ²	868 to 869 MHz 902 to 928 MHz ⁵		
Radio channels	16	50 ⁶	
Radio transmission rate ²	1,2 to 76,8 kbit/s		
Modulation	GFSK		
Encryption method	AES 128 (Advanced Encryption Standard)		

WIRELESS NETWORK	
Maximum devices	55
Maximum hops	13
Communication period	1 to 43200 seconds (configurable)

INTERNAL TEMPERATURE			
Range	-40 to 60 °C		
Resolution	0,1 °C		
Accuracy	Typical: ± 0,25 ℃ / Maximum: ± 0,5 ℃		
Sensor type	I2C digital sensor		
Response time	1 second		

POWER SUPPLY	(HARDWARE VERSION < 4.2)	
--------------	--------------------------	--

3x3.6 AA lithium batteries ³

3 years of estimated battery life 4

External power supply with 12 VDC \pm 5%

Maximum current draw of 250 mA²

Supply voltage measurement accuracy \pm 1 V DC

Sleep mode current consumption < 8 μ A

POWER SUPPLY (HARDWARE VERSION >= 4.2)

3x1,5 V AA Lithium/Alkaline/Rechargeable (Ni-MH) batteries ³

3 years of estimated battery life 4

External power supply with 5 VDC \pm 5%

Peak current < 100 mA²

Supply voltage measurement accuracy $\pm\,100~\text{mV}$

Sleep mode current consumption < $30 \,\mu\text{A}$

OPERATING ENVIRONMENT

Temperature range -40 °C to 60° C

Humidity 95% maximum relative humidity (non-condensing)



INTEREACE

2 blue LED (LED 1 and LED 2) for wireless network address identification and general operation status

1 red LED (LED 4) and 1 green LED (LED 3) for wireless network operation status

1 magnetic reed switch for system reset

1 M8 female socket with 5 poles for device configuration through host computer

FACTORY DEFAULT SETTINGS	868MHZ 915MHZ		
Frequency	869,525 MHz 915,000 MHz		
Radio transmit power	27 dBm		
Radio transmission rate	76,8	kbit/s	
Wireless channel	13 26		
Transmitter ID	1		
Communication period	10 seconds		
Configuration time window at startup	10 seconds		
Reconnection period	30 minutes		
Wireless network ID	16777217		

CASING	
Dimensions	162 x 88,5 x 25 mm
Weight	100 g
Material	ABS UL94HB
Protection index	IP67

CERTIFICATIONS AND APPROVALS

EN 300 220 -2 V3.1.1

EN 301 489-1 V2.2.0

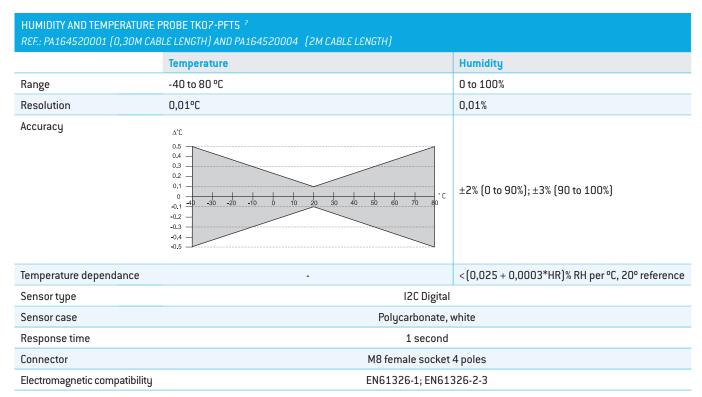
EN 301 489-3 V2.1.1

CALIBRATION SETTINGS

Linear Calibration (y=mx+b)*	m	b
External Temperature	1 (default)	0 (default)
Internal Temperature	1 (default)	0 (default)
Humidity	1 (default)	0 (default)

^{*} Software configurable values





DUOS T+RH EXTERNAL PROBE TK-TRH-XX 8 **Temperature Humidity** -40 to 125 °C 0 to 100% Range 0,015°C Resolution 0,01% Accuracy ∆RH (%RH) ΔT (°C) $\pm\,8$ ± 6 ± 1.0 ± 0.5 50 100 120 80 Temperature (°C) ± 0.2 °C (0 to 90°C); ± 0.4 °C (90 to 120°C) $\pm 2\%$ (0 to 90%); $\pm 3\%$ (90 to 100%) @ 25°C Sensor type **I2C** Digital Sensor case Stainless steel 1 second Response time Connector M8 female socket 4 poles EN61326-1; EN61326-2-3 Electromagnetic compatibility



BATTERIES

RECOMMENDED BATTERIES (HARDWARE VERSION < 4.2)

BRAND	SAFT	EVE
Model	LS14500	ER14505
Classification	Lithium-thionyl	Lithium-thionyl
Chemical System	Li-SOCI ₂	Li-SOCI ₂
Nominal Voltage	3,6 V	3,6 V
Туре	AA	AA
Operating Temperature	-60°C to 85°C	-55°C to 85°C

RECOMMENDED BATTERIES (HARDWARE VERSION >= 4.2)

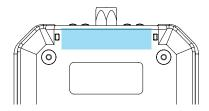
BRAND	ENERGIZER	PANASONIC	DURACELL	DURACELL
Model	Ultimate Lithium L91	Alkaline Power	MN1500	DX1500H
TME Part Number	BAT-FR6/EGL-B4	BAT-LR06/P-B4	BAT-LR6/DR-B12	ACCU-R6/2500/DR
Classification	Lithium	Alkaline	Alkaline	Rechargeable
Chemical System	Li/FeS ₂	Zn/Mn0 ₂	Zn/Mn0 ₂	Ni-MH
Nominal Voltage	1,5 V	1,5 V	1,5 V	1,2 V
Туре	AA	AA	AA	AA
Operating Temperature	-40°C to 60°C	-20°C to 54°C	-20°C to 54°C	-10°C to 50°C

VOLTAGE THRESHOLD (VDC)	INTERNAL TEMP. ≥ -10°	INTERNAL TEMP. < -10°
Critical battery	3 V	2,5 V

RSSI LEVELS

SIGNAL (DBM)	QUALITY	
0 to -50	Excellent	
-51 to -60	Good	
-61 to -70	Acceptable	
-71 to -100	Poor	

MAGNETIC SWITCH



The DUOS Wireless Transmitters have a magnetic switch that allows to reset the devices.

Operation Mode:

Slide a magnet in the area marked in the image. All LED's will be active and the transmitter will be restarted.

¹ Range depends on the RF propagation environment and Line of Sight (LoS). Always verify your wireless network's range by performing a Site Survey.

² Dependent on radio channel selection.

³Batteries not included.

⁴ Considering a communication period of 10 minutes, and maximum transmit power (27dBm) at 25 °C.

⁵ In some countries, the frequency band admitted is not so extended as the default range.

 $^{^{\}rm 6}$ The radio frequencies admitted in Australia are available from channel 26 to channel 50.

 $^{^{7}}$ Discontinued product. Models only functional in DUOS Hygrotemp transmitters with firmware version < 7.0.0.

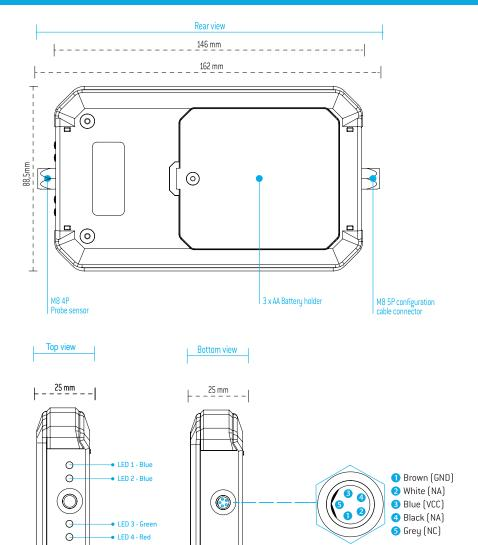
⁸ Models only functional in DUOS Hygrotemp transmitters with firmware version >= 7.0.0 and for DUOS IoT Gateway with software version >= 3.1.1.



TECHNICAL DRAWINGS

DIMENSIONAL DRAWINGS AND INTERFACE DESIGN

POWER SUPPLY AND COMMUNICATIONS CONNECTOR



ACCESSORIES



DUOS TRANSMITTER SARC

REF.: PA160410005

Cable used to configure DUOS Transmitter using Tekon Configuration software.



DUOS POWER SUPPLY 230VAC/ 12V DC

REF.: PA160410006

230V/50Hz Power supply cable.



DUOS POWER SUPPLY 230VAC/5V DC

REF.: PA160413610

230V/50Hz Power supply cable to be used with DUOS wireless transmitters with the new hardware version.





DUOS TEMPERATURE AND HUMIDITY EXTERNAL PROBE TK-TRH-XX

REF.: PA164520007 (0,50M CABLE LENGTH) AND PA164520008 (2M CABLE LENGTH)

Temperature and relative humidity probe for Wireless System DUOS Hygrotemp.



DUOS EXTERNAL POWER CABLE

REF.: PA160410008

DUOS Transmitter external power supply cable.

REVISION HISTORY		
VERSION		
E01B	Inclusion of 915MHz frequency information in "Radio Specifications", "Internal Temperature", "Operating Environment" and "Factory Default Settings" tables; Revision of "Peak current" topic in "Power Supply" table; Reform of "Voltage Threshold" table; Identification of led number in "Interface" table; Reform of "Certifications and approvals" table; Led layout in "Technical Drawings"; Inclusion of "DUOS Wireless Gateway IoT" in "Related Products" table;	
E01C	Inclusion of information about the frequency range used in Australia. Changing the default configuration of radio channel on 915 MHz models.	
E01D	Inclusion of "RSSI Levels" and "Magnetic Switch" tables	
E01E	Removal of 2,4 GHz frequency	
E01F	Removal of "Voltage Threshold" table Inclusion of "Recommended batteries" table	
E02A	Inclusion of "Power Supply" information for hardware version >= 4.2 Reorganization of "Recommended batteries" table Inclusion of information about industrial property. Removal of discontinued humidity probe TK07-MFT9-HC01	
E03A	Inclusion of "DUOS T+RH EXTERNAL PROBE TK-TRH-XX" information. Removal of "Related Products" table. Update of notes information.	
E03B	Inclusion of Reconnection Period on "Factory Default Settings" Table	

© BRESIMAR AUTOMAÇÃO, S.A.

All rights reserved.

The contents of this document (texts, images, brands, corporate image, trade name, designs, methodological and product descriptions, among others), as well as its structure and design, are owned by Bresimar Automação, SA (herein in referred to as Bresimar) or, it has legitimacy for its use, being strictly prohibited the modification, exploitation, reproduction, communication to third parties or distribution of all or part of the contents of this document, without the prior express written consent of Bresimar.

Bresimar will not be liable for any claim, loss or damages resulting from or arising from a cause over which Bresimar has no control, whether by acts or omissions, breach of contract or non-compliance with applicable laws by the Supplier, as well as incidents caused by the client's systems.

TEKON ELECTRONICS

a brand of Bresimar Automação S.A.

Avenida Europa, 460 Quinta do Simão 3800-230 Aveiro PORTUGAL

P.: +351 234 303 320 M.: +351 933 033 250 E.: sales@tekonelectronics.com

Cofinanciado por:





